









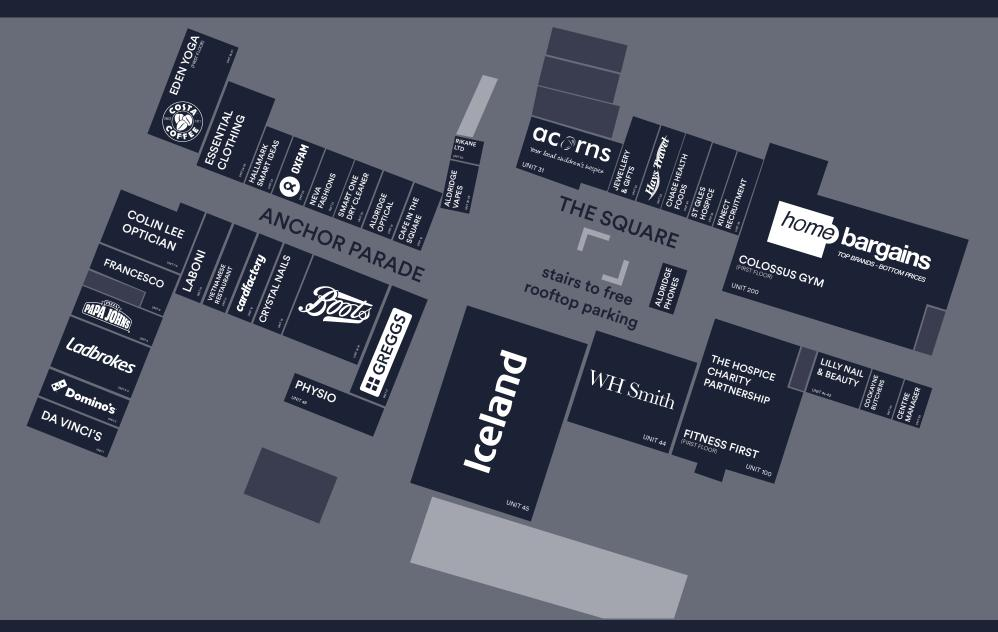








VARIED UNIT SIZES 100 - 24,407 sq.ft (9 - 2,267 sq.m)

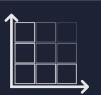


aldridgeshoppingcentre.co.uk









Single storey enclosed centre of approximately

150,000 sq.ft









What Three Words

undulation.arrow.rested



LOCATION - WS9 8QP

Aldridge is situated outside of Walsall town centre in the West Midlands and is sandwiched between the M6 and the M6 Toll Road. Both of which give easy access to the cities of Birmingham & Wolverhampton.

PARKING & TRANSPORT

- Close to the M6 and the M6 Toll Road both of which give easy access to Birmingham & Wolverhampton.
- Onsite roof top car park with free parking.



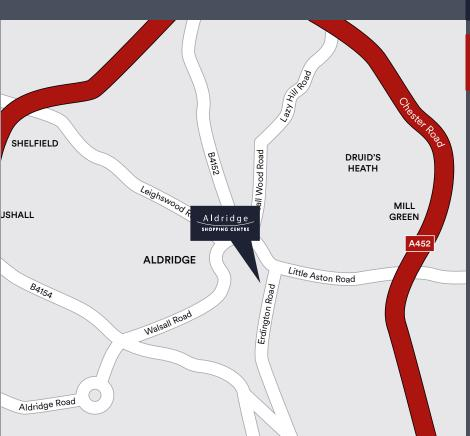
ALDRIDGE, WEST MIDLANDS WS9 8QP

Viewing

Strictly via prior appointment with the appointed agents







MISREPRESENTATION ACT 1967

perties Limited (Company Number 02895002) the registered office of which is at LCP House, Pensnett Estate, Ki . We provide this brochure free of charge and on the basis of no liability for the info ial loss. loss of p

SUBJECT TO CONTRACT

areeina or sianina a bu mation are at www.lcpd vacy notice that applies to you will de ection and your personal information can be found at www.lcpproperties.co.uk/uploads/t iles/I CP-Privacy-Web-and-Data-Pc approaches d Mav-2018.pdf

CREATIVE RETAIL 0121 400 0407 www.creative-retail.co.u

Guy Sankey 0741 540 8196 guy@creative-retail.co.uk

Owned and Managed by

part of M[®]Core



Robert Ellis 07918 931081 REllis@lcpproperties.co.uk

SHOPPING CENTRE

Bruno Coppola _Aldridge_ Shopping Centre Manager 07503 212474

BCoppola@lcpproperties.co.uk

aldridgeshoppingcentre.co.uk